

SWIFT home lifts represents the future of stylish living, allowing you to move smoothly and swiftly between different floors in your home.

Enjoy everyday luxury and the highest level of safety for peace of mind.

SWIFT is specifically designed to be integrated with your home without any of the complicated building works required with traditional elevators. It is safe, smart and silent.

SWIFT Lite is designed to meet the requirements of a limited budget without compromising on style and comfort.

# 100% Battery Driven

Powered by a SWIFT-developed screw and nut drive, SWIFT Lite offers the sweet sound of silence. This machine-room-less lift uses a state-of-the-art 48V battery-driven IPM-SynRM motor with next-generation motor control technology.

Please visit **swiftlifts.com** for more information.

### **EcoDrive**

48V battery bank dynamically • Powered by a battery charger.

charged when traveling down. • Powered by solar panels. (optional)

## **A-rated Energy Consumption**

Consumes energy comparable to an A-rated dishwasher at full operation (VDI 4707). Lowest maintenance cost on the market thanks to EcoDrive.

### **Easy Installation**

All-inclusive lift and shaft package. Floor installation possible. 230V single-phase installation.

### **Anti-trap System**

Maintains full operation during external power failures. No need to be anxious.

### **SWIFT Remote**

19

Always connected for remote monitoring to minimize maintenance and service costs and to optimize functionality.

### Sustainability

Over 90% of components are recyclable.

### Warranty

10-year warranty for the screw and nut drive system. 5-year warranty for the lift (requires a Support and Maintenance package).

### **Technical Compliance**

Complies with Europe's strictest safety requirements. (European Machinery Directive 2006/42/EC)



# **SWIFT Lite**

The home lift consists of a L-shaped platform with a floor that moves you up and down. The lift is controlled by classic lift buttons in stainless steel.

### **Control Panel Functions**

- Classic push buttons
- Overload warning diod
- Emergency stop button
- Alarm button



### **Carpets**

SWIFT Lite comes with a Vinyl Black carpet as standard. The carpet is a woven vinyl and easy to clean. As an option you can choose a flooring made by the Danish design company Ege Carpets. The yarn is a recycled micro fibre.





Vinyl Black | Standard

Una Micro Grey | Option

### **Technical Specifications**

Speed: 0.15 m/s (0.3 m/s as an option) Power: 230 V single-phase 6 A (8 A fuse)

**Drive system:** Patent pending screw and nut drive.

**Installation:** Recessed installation 50 mm (in line with the floor)

or on top of the floor with a ramp.



### Light

Carrier: White LED

### **Doors**

- Double glass doors with automatic openers/ closers.
- Built-in obstacle detection.

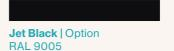
### Handrail

Choose between a black or white handrail.

### **Shaft and Lift Colour**

Glass or metal panels. Three colours options.

Traffic White | Standard RAL 9016



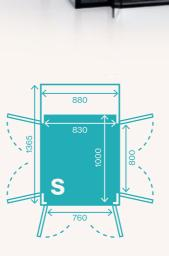
Gold | Option **RAL 1036** 

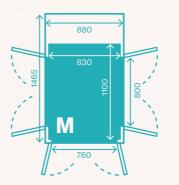
# ..

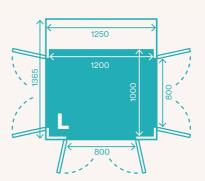
**Plattform wall** 

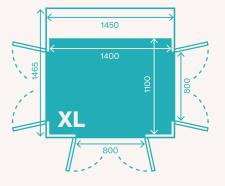
Grey white resin board.

Floors: 2-6 floors Travel: 250 to 15.000 mm









I ift	<b>Parameters</b>
	I didilictors

\*Recommended size for the floor opening.

**Hole through floor\*** 

Size: **Rated load:** 

830x600 mm 250 kg / 2 persons 940x1025 mm

830x850 mm 250 kg / 3 persons 940x1275 mm

XS

830×1000 mm 250 kg / 3 persons 940×1425 mm

830×1100 mm 250 kg / 3 persons 940×1525 mm

1200×1000 mm 400 kg / 5 persons 1310×1425 mm

1400×1100 mm 400 kg / 5 persons 1510×1525 mm